How Americans Navigated the News in 2020: A Tumultuous Year in Review

Americans inhabited different information environments, with wide gaps in how they viewed the election and COVID-19

BY Amy Mitchell, Mark Jurkowitz, J. Baxter Oliphant and Elisa Shearer

FOR MEDIA OR OTHER INQUIRIES:

Amy Mitchell, Director, Journalism Research
J. Baxter Oliphant, Senior Researcher
Hannah Klein, Communications Manager
Andrew Grant, Communications Associate

202.419.4372

www.pewresearch.org

RECOMMENDED CITATION

Pew Research Center, February, 2021, "How Americans Navigated the News in 2020: A Tumultuous Year in Review"

About Pew Research Center

Pew Research Center is a nonpartisan fact tank that informs the public about the issues, attitudes and trends shaping the world. It does not take policy positions. The Center conducts public opinion polling, demographic research, content analysis and other data-driven social science research. It studies U.S. politics and policy; journalism and media; internet, science and technology; religion and public life; Hispanic trends; global attitudes and trends; and U.S. social and demographic trends. All of the Center's reports are available at www.pewresearch.org. Pew Research Center is a subsidiary of The Pew Charitable Trusts, its primary funder.

© Pew Research Center 2021

How we did this

Pew Research Center's <u>American News Pathways</u> project conducted this study to understand how Americans interacted with the news and information throughout the 2020 election and the COVID-19 pandemic.

This analysis pulls data from a yearlong project that included 10 separate surveys of 9,000 or more U.S. adults. Everyone who completed each survey is a member of the Center's American Trends Panel (ATP), an online survey panel that is recruited through national, random sampling of residential addresses. This way nearly all U.S. adults have a chance of selection. The surveys are weighted to be representative of the U.S. adult population by gender, race, ethnicity, partisan affiliation, education and other categories. Read more about the <u>ATP's methodology</u>.

See <u>the report's methodology here</u>. Visit our <u>interactive data tool</u> to access the questions included in this project.

How Americans Navigated the News in 2020: A Tumultuous Year in Review

Americans inhabited different information environments, with wide gaps in how they viewed the election and COVID-19

Americans are divided – that much is obvious after a contentious presidential election and transition, and in the midst of a politicized pandemic that has prompted a wide range of reactions.

But in addition to the familiar fault line of political partisanship, a look back at Pew Research Center's <u>American News Pathways</u> project finds there have consistently been dramatic divides between different groups of Americans based on where people get their information about what is going on in the world.

For example, Republicans who looked to former President Donald Trump for their news about the 2020 election or the <u>coronavirus pandemic</u> were more likely to believe false or unproven claims about these events. And while Americans widely agree that <u>misinformation</u> is a major problem, they do not see eye to eye about what actually constitutes misinformation. In many cases, one person's truth is another's fiction.

From November 2019 through December 2020, the Pathways project explored how Americans' news habits and attitudes related to what they heard, perceived and knew about the 2020 presidential election and COVID-19. The research was based on 10 different surveys conducted on the Center's <u>American Trends Panel</u>, a nationally representative panel of U.S. adults. Each survey consisted of about 9,000 or more U.S. adults.

Over the course of the year, as part of the project, the Center published <u>more than 50 individual</u> <u>analyses</u> and made data from more than 580 survey questions available to the public in an <u>interactive data tool</u>. We now have the opportunity to look back at the findings over the full course of the year and gather together the key takeaways that emerged.

Roadmap to the report

This report explores these and other key findings around five areas of discovery. <u>Chapter 1</u> examines the evidence pointing to media "echo chambers" on the left and the right, and a new analysis of the Americans who consistently turned to these echo chambers over the course of the study. <u>Chapter 2</u> analyzes Trump's role as a source of news about the coronavirus outbreak and the presidential election. <u>Chapter 3</u> explores Americans' concern about and views of misinformation.

<u>Chapter 4</u> looks at how Americans who rely on social media for news stand apart. And <u>Chapter 5</u> looks back on views of the COVID-19 outbreak and media coverage over time.

1. About a quarter of Republicans, Democrats consistently turned only to news outlets whose audiences aligned with them politically in 2020

At the outset of the election year, a Pew Research Center study found that <u>Democrats and Republicans increasingly relied on two divergent media ecosystems</u>.

During the course of the presidential campaign, the <u>Americans News Pathways project</u> reexamined these news habits multiple times, with a particular focus on partisans who got more news from outlets with audiences that shared their political leanings versus those who got news from outlets with more politically diverse audiences.

The new analysis in this chapter studies the sources Americans said they used for political and election news across three surveys — in November 2019, September 2020 and November 2020 — to explore those Republicans and Democrats who consistently got news *only* from outlets whose audiences shared their political views compared with those Republicans and Democrats who turned to news outlets with more politically diverse users.

We define consistency here as having the same type of media diet in at least two out of the three surveys. For

Looking at Americans with consistent media diets over the course of a year

This analysis combines information about Americans' media diets from three separate surveys conducted in November 2019, September 2020 and November 2020.

We look at which Americans had similar media diets in at least in at least two out of those three surveys.

The rest of this report looks at findings from American News Pathways analyses from throughout the year, including analysis based on Americans' media diets at the time of each survey.

See the Appendix for more details.

example, we identify those Americans who got political news only from sources with like-minded audiences in at least two of the three surveys (e.g., Republicans who *only* used sources with right-leaning audiences and Democrats who *only* used sources with left-leaning audiences in at least two surveys) and respondents who got news from sources whose audiences had mixed political views or leaned toward the other side in at least two of the three surveys. See the <u>appendix</u> for more details.

Takeaway #1: About a quarter of Republicans and Democrats consistently turned to partisan news media bubbles

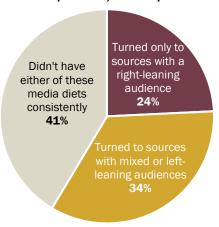
Overall, 24% of Republicans and Republicanleaning independents consistently turned only to sources with right-leaning audiences in at least two of three Pathways surveys, and 25% of Democrats and Democratic-leaning independents chose only outlets with leftleaning audiences in at least two of the three surveys. Another 48% of Democrats and 34% of Republicans used sources with audiences that are politically mixed (e.g., the ABC, CBS or NBC TV networks) or that tilt toward the other end of the political spectrum in at least two of the three surveys.¹

The study also reveals that 41% of Republicans and about a quarter of Democrats (27%) did not have either of these consistent media diets across the three surveys. Someone, for example, may have turned only to sources with right-leaning audiences in the November 2019 survey, but then relied on sources with a mix of audiences in September 2020 and didn't turn to any major sources in November 2020. These Americans often did not use any of the major national sources asked about in the surveys and tended to follow major news storylines such as the COVID-19 outbreak and the 2020 election less closely than others.

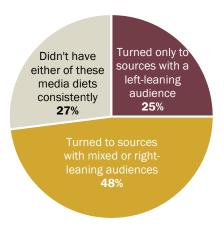
Minorities of partisans consistently relied only on news outlets whose audiences lean their way politically

% who ____ for political and election news in **at least two out of three surveys** between November 2019 and November 2020

Republicans/Lean Rep



Democrats/Lean Dem



Note: See Appendix for details on how news diets were measured across the three surveys.

Source: Surveys of U.S. adults conducted Oct. 29-Nov. 11, 2019, Aug. 31-Sept. 7, 2020, and Nov. 18-29, 2020.

"How Americans Navigated the News in 2020: A Tumultuous Year in Review"

¹ Some people in this group may have consistently used news sources with politically mixed or opposite-leaning audiences *in addition to* using news sources with a more like-minded audience.

Takeaway #2: Republicans and Democrats using news sources with like-minded audiences tend to describe their views as more ideologically consistent

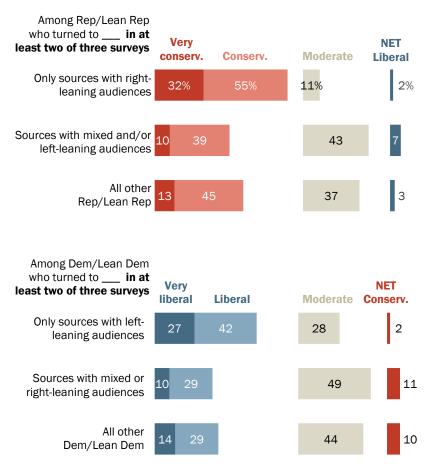
Republicans and Democrats who, during the 2020 presidential election, consistently got their political news *only* from major news outlets whose audiences share their political leanings are generally more ideological than others in their parties.

Republicans and Republicanleaning independents who generally stuck with news outlets whose audiences lean to the right politically overwhelmingly call themselves conservatives (86%), with more than half saying they are "conservative" and 32% saying they are "very conservative." Among Republicans who turned to outlets with mixed or left-leaning audiences, fewer describe themselves as conservative or very conservative (48%). Among all other Republicans, 58% are conservative or very conservative.

Similarly, the most liberal group of news media consumers among Democrats

Republicans and Democrats who consistently turned only to news outlets with like-minded audiences are more ideological than others in their party

% who describe their political views as ...



Source: Surveys of U.S. adults conducted Oct. 29-Nov. 11, 2019, Aug. 31-Sept. 7, 2020, and Nov. 18-29, 2020.

"How Americans Navigated the News in 2020: A Tumultuous Year in Review"

PEW RESEARCH CENTER

are those who consistently used only news outlets with left-leaning audiences: 70% say they are liberals, including about a quarter who are "very liberal" (27%). By contrast, only about a third of

Democrats who consistently used news outlets with politically mixed or right-leaning audiences (39%) call their political views liberal; about half in this group say they are moderates (49%).

The study cannot speak to whether news consumption habits shape political ideology, or whether people with stronger ideologies tend to seek out news sources that are friendlier to their perspectives. Still, the data shows that there is a strong relationship between consistently using news outlets whose audiences share respondents' politics and those respondents' own political views.

Takeaway #3: Just under half of Republicans who turned only to outlets with like-minded audiences are 65 and older

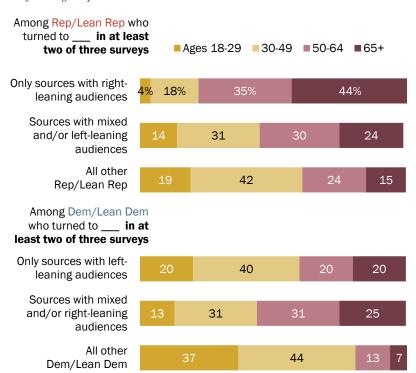
There are stark age differences among Republicans with different media diets.
Republicans who consistently turned only to outlets with likeminded audiences are much older than the other groups: 79% are ages 50 and older, while just 4% of the group are 18 to 29.

Among Republicans who consistently turned to outlets with more mixed or left-leaning audiences, fewer are 50 and older (55%), while 14% range from 18 to 29.

Among Democrats, there are somewhat smaller age differences between the group who turned consistently only to outlets with left-leaning audiences and those who consistently turned to outlets with mixed or right-leaning audiences (60% and 44% are under age 50, respectively).

Among Republicans, those who consistently turned only to news outlets with like-minded audiences are far more likely to be 50 and older

% of each group who are ...



Note: 'Sources' refers to news sources for political and election news. Respondents who did not give an answer not shown. See Appendix for details on how news diets were measured across the three surveys.

Source: Surveys of U.S. adults conducted Oct. 29-Nov. 11, 2019, Aug. 31-Sept. 7, 2020, and Nov. 18-29, 2020.

"How Americans Navigated the News in 2020: A Tumultuous Year in Review"

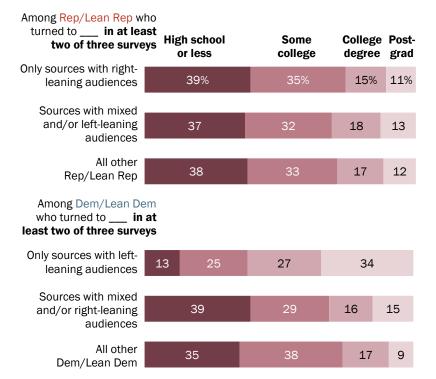
Takeaway #4: Among Democrats, race and ethnicity and education vary across different media diets

There is little difference among Republicans in educational attainment across these news consumption groupings. That is not the case, however, among Democrats.

Democrats who consistently used only news outlets with left-leaning audiences to get political news during the past year have much higher levels of education than Democrats with other news consumption habits. About six-in-ten U.S. adults in this group have college degrees, including about a third (34%) with postgraduate degrees. Among other Democrats, only about three-in-ten or fewer have completed college.

Democrats who consistently turned to news outlets with left-leaning audiences are much more highly educated

% whose education is ...



Note: 'Sources' refers to news sources for political and election news. Respondents who did not give an answer not shown. See Appendix for details on how news diets were measured across the three surveys.

Source: Surveys of U.S. adults conducted Oct. 29-Nov. 11, 2019, Aug. 31-Sept. 7, 2020, and Nov. 18-29, 2020.

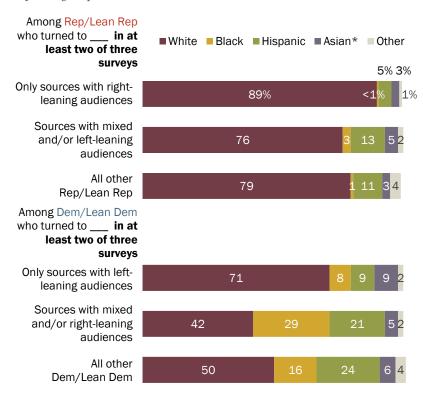
"How Americans Navigated the News in 2020: A Tumultuous Year in Review"

Similarly, looking at the race and ethnicity of each group, there are large differences among Democrats by media diet. While a majority of the group who consistently turned only to outlets with left-leaning audiences are White (71%), a minority (42%) of Democrats who consistently turned to outlets with other types of audiences are. And Democrats who consistently turned to outlets with mixed or rightleaning audiences are more likely than other groups among Democrats to be Black (29%), and 21% of them are Hispanic.

Among Republicans, large majorities of all the groups are White – reflecting the GOP's composition overall.

Among Democrats, those who consistently turned only to news outlets with like-minded audiences are more likely to be White

% of each group who are ...



^{*}Asian adults were interviewed in English only.

Note: 'Sources' refers to news sources for political and election news. White, Black and Asian adults include those who report being only one race and are not Hispanic. Hispanics are of any race. Respondents who did not give an answer not shown. See Appendix for details on how news diets were measured across the three surveys.

Source: Surveys of U.S. adults conducted Oct. 29-Nov. 11, 2019, Aug. 31-Sept. 7, 2020, and Nov. 18-29. 2020.

"How Americans Navigated the News in 2020: A Tumultuous Year in Review"

Takeaway #5: Network TV news emerged as the one area of common ground between parties

Looking at the <u>individual news sources within each</u> media group in our study, Republicans and Democrats generally got political news from different outlets throughout the 2020 presidential election, with one notable exception. Sizable shares in both parties (43% of Democrats and 26% of Republicans) turned to network TV news in at least two of the three surveys conducted during the election.

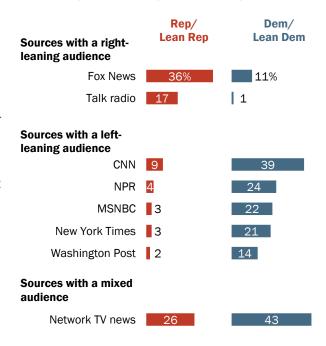
Otherwise, the greatest share of Republicans who stuck with any of these outlets over the year were turning to Fox News (36%), followed by talk radio (17%). Much smaller portions (9% or fewer) of Republicans used any of the other five individual outlets asked about.

Conversely, only 11% of Democrats used Fox News in at least two of the three surveys, and an even smaller portion (1%) turned to talk radio consistently.

Beyond the 43% of Democrats who consistently turned to network TV news, Democrats most often looked to CNN (39% used in at least two of the three surveys), NPR (24%), MSNBC (22%), The New York Times (21%) and The Washington Post (14%). While 9% of Republicans consistently stayed with CNN for political news, 4% or fewer of Republicans consistently turned to each of these other top Democratic sources.

Of news sources studied, Republicans most often stuck with Fox News for election news, while many Democrats turned to CNN

% who used each major news outlet for political news consistently in **two out of three surveys**



Note: Consistent use is defined as doing at least two of the following: Using a source in the past week in November 2019; saying that source was a "major source" for political and election news in September 2020; and saying it was a major source for news about the presidential election after polls closed in November 2020. Sum of individual outlets exceeds "any source" due to people using multiple sources in category.

Source: Surveys of U.S. adults conducted Oct. 29-Nov. 11, 2019, Aug. 31-Sept. 7, 2020, and Nov. 18-29, 2020.

"How Americans Navigated the News in 2020: A Tumultuous Year in Review"

2. Republicans who relied on Trump for news in 2020 diverged from others in GOP in views of COVID-19, election

While large partisan gaps emerged in views of two dominant stories of last year – the <u>COVID-19</u> <u>pandemic</u> and the <u>presidential election</u> – there also was one clear and consistent difference *within* a single party. As a whole, Republicans who turned to Donald Trump as a key source of news about these events had different perspectives from Republicans who did not.

Overall, around three-in-ten Republicans and Republican-leaning independents (32%) said in April of 2020 that they relied most on Trump and the White House coronavirus task force for COVID-19 news, while a slightly smaller share (27%) said in September 2020 that the Trump campaign was a major source of news about politics and the presidential election for them. Survey data from the Center's **American News** Pathways project reveals that these Republicans were more likely than other Republicans to think the COVID-19 pandemic had been overblown, more likely to see voter fraud as a significant threat to election integrity and more likely to render a harsh verdict on the media. These are all views that are largely in sync with the former president's messaging and narratives.

For roughly three-in-ten Republicans, Trump was a major source of election and/or COVID-19 news

 $\% \ of \ Republicans/Lean \ Republicans \ who \dots$

Relied most on Trump and the White House task force for COVID-19 news

APRIL 2020

September 2020

32%

Source: Surveys of U.S. adults conducted April 20-26, 2020, and Aug. 31-Sept. 7, 2020.

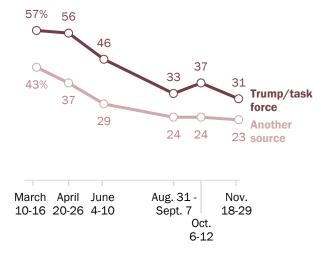
"How Americans Navigated the News in 2020: A Tumultuous Year in Review"

Takeaway #1: Those Republicans who relied on Trump for COVID-19 news were more likely to say the pandemic was overblown and that the media covered it poorly

Republicans who relied most on Trump and his coronavirus task force for news about the pandemic followed that coverage more closely than other Republicans. In March, 57% of Republicans who were looking to Trump and the White House said they were following coronavirus news very closely, compared with 43% of other Republicans. By November, with interest in COVID-19 news waning among all Republicans, those who turned to Trump still were more likely to be following coronavirus coverage very closely (31%) than Republicans who were looking elsewhere (23%).

Among Republicans, those who turned to Trump for COVID-19 news paid closer attention to it throughout 2020

Among Republicans/Lean Republicans who relied most on ____ for coronavirus news, % who were following that news **very closely**



Source: Survey of U.S. adults conducted Nov. 18-29, 2020. "How Americans Navigated the News in 2020: A Tumultuous Year in Review"

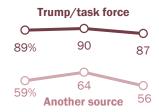
Among those who relied most on Trump and the White House coronavirus task force for news about the pandemic, views were more aligned with Trump's messaging. For instance, among the consistent messages from then-President Trump were that the COVID-19 pandemic had been overblown, that his administration was handling the situation effectively and that the outbreak would soon abate.

In early September, nearly nine-in-ten Republicans relying on Trump (89%) said the U.S. had controlled the outbreak as much as it could have. That number was 30 percentage points lower (59%) among other Republicans. By late November, even as virus cases <u>surged throughout the country</u>, that difference remained – 87% of Republicans who were turning to Trump for COVID-19 news said the outbreak had been controlled as much as possible, vs. 56% of other Republicans.

Throughout the year, Trump also <u>continued to criticize news</u> <u>organizations</u> and accuse them of providing erroneous and misleading information – often calling it "<u>fake news</u>."

Republicans who turned to Trump for COVID-19 news gave U.S. much higher marks on pandemic response

Among Republicans/Lean
Republicans who relied most on ____
for coronavirus news, % who said
the U.S. has controlled the outbreak
as much as it could have





Source: Survey of U.S. adults conducted Nov. 18-29, 2020.

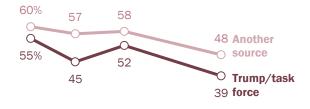
"How Americans Navigated the News in 2020: A Tumultuous Year in Review"

Indeed, the survey data suggests that the group relying on Trump for information about the

coronavirus was more likely to be critical of the media. In March, as the COVID-19 outbreak was first being felt in the U.S., Republicans who relied most on Trump and the White House coronavirus task force for news were somewhat less likely than other Republicans to say the media had done "very" or "somewhat" well covering the pandemic (55% vs. 60%). In late April, that gap widened, with 45% of the Trump group saying the media had done well, compared with 57% of Republicans who did not turn to Trump. And in early September, as overall Republican views of coverage grew more critical, 39% of the Trump group said the media had covered the pandemic well.

Republicans who relied on Trump for COVID-19 news somewhat more critical of media coverage of the pandemic

Among Republicans/Lean Republicans who relied most on ____ for coronavirus news, % who said the media had covered the outbreak **very or somewhat well**





Source: Survey of U.S. adults conducted Aug. 31-Sept. 7, 2020. "How Americans Navigated the News in 2020: A Tumultuous Year in Review"

Another question that was asked multiple times over the course of the year did not mention the media explicitly, but was related: Had the COVID-19 outbreak been overblown or underplayed? Again, the gap between Republicans who relied on Trump for their news about the outbreak and those who didn't remained steady throughout the year.

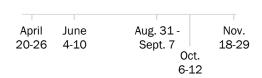
In late April, about half of the Republicans who relied on Trump for COVID-19 news (53%) said the pandemic had been made into a bigger deal than it really was, compared with 44% among other Republicans. By September, that number had grown to 75% of those in the Trump group and 63% of other Republicans. In late November, as cases began to spike again nationally, 66% of Republicans relying on Trump still said the outbreak was being exaggerated, again higher than the 53% among other Republicans.

Similarly, in the late April survey, half of Republicans who relied most on Trump and the White House task force for news about the pandemic (50%) said that media coverage of the outbreak was largely inaccurate, compared with about one-third (34%) of Republicans who were not most reliant on Trump. A majority (63%) of those most reliant on Trump also said that same media coverage was hurting the country, while a smaller share of other Republicans (50%) shared this perspective.

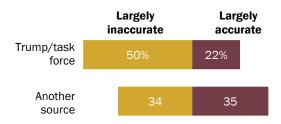
Republicans who turned to Trump for news were more likely to say COVID-19 overblown, media coverage inaccurate

Among Republicans/Lean Republicans who relied most on ____ for coronavirus news, % who said the outbreak had been made a bigger deal than it really is





Among Republicans/Lean Republicans who relied most on _____ for coronavirus news, % who said in April 2020 that media coverage of the outbreak was ...



Note: In the second graphic, respondents who did not provide an answer not shown, and those who said neither phrase reflects their views not shown.

Source: Surveys of U.S. adults conducted Nov. 18-29, 2020, and April 20-26, 2020.

"How Americans Navigated the News in 2020: A Tumultuous Year in Review"

PEW RESEARCH CENTER

In addition, two-thirds of Republicans who turned most to Trump (67%) said pandemic coverage revealed journalists to be working mainly to benefit themselves rather than the public, compared with 52% of Republicans who mostly got their news about the pandemic elsewhere. And 43% in the Trump group said coverage was not providing them the information they needed, while fewer

(33%) said it was providing the necessary information. Among those not relying on Trump, the numbers were reversed: 48% reported getting the information they needed, while 31% were not.

Takeaway #2: Republicans turning to Trump for election news expressed more concern about voter fraud connected to mail-in ballots

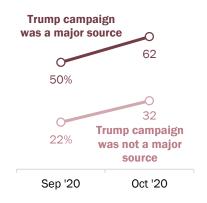
Similar to the pattern on the coronavirus, Republicans who used Trump and his campaign as a major source for election news were much more likely to pay close attention to the 2020 presidential race than Republicans who did not. In early September, 43% of those who said Trump was a major source reported having followed the GOP nominating convention very closely, about four times as many as other Republicans (10%). That same month, half of those who were turning to the Trump campaign reported that they were following news of the candidates very closely, compared with 22% of Republicans who did not use Trump as a major source of election news. And in October, as interest in the election grew across the board, that gap remained: 62% of Republicans who turned to Trump were following very closely, roughly double the share of other Republicans (32%).

Once Election Day passed, this pattern persisted when it came to following Trump's post-election statements. While 45% of those using Trump as a major source were following those statements very closely, only 17% of the other Republicans were, according to a late November survey.

Differences among Republicans in views of media coverage of the election also emerged in November. No immediate winner was announced on Nov. 3 as the major media outlets waited for vote-counting to continue for four days before calling the race for Joe Biden. Just after the election, Trump falsely declared himself the winner. He continued to claim, without evidence, that the outcome had been tainted by widespread voter fraud, and launched numerous unsuccessful legal and political challenges to the results.

Republicans who relied on Trump for election news were more highly engaged

Among Republicans/Lean
Republicans who said _____ for news
about the 2020 election, % who said
they were following news of the
candidates **very closely**



Source: Survey of U.S. adults conducted Oct. 6-12, 2020.

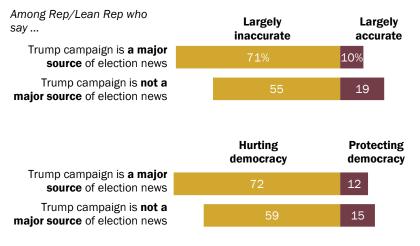
"How Americans Navigated the News in 2020: A Tumultuous Year in Review"

About seven-in-ten Republicans who used Trump and his campaign as a major source for campaign news (71%) said media coverage after the polls closed on Nov. 3 was largely inaccurate substantially higher than the 55% of Republicans who did not turn to Trump as a key source. In addition, a similar share of those in the Trump group (69%) said the media's election coverage did not give them the information they needed, compared with 54% of other Republicans.

Again, roughly seven-in-ten Republicans who relied on Trump for their election news (72%) said post-Election Day

About seven-in-ten Republicans who looked to Trump as a major source of news saw media's election coverage as inaccurate, harmful to democracy

% who said in November 2020 that the news media's coverage of the election after the polls closed was ...



Note: Respondents who did not provide an answer not shown. Those who said neither phrase reflects their views not shown.

Source: Survey of U.S. adults conducted Nov. 18-29, 2020.

"How Americans Navigated the News in 2020: A Tumultuous Year in Review"

PEW RESEARCH CENTER

coverage hurt democracy, compared with 59% of other Republicans. And 76% of those who used Trump as a major source said the coverage after the polls closed was not professional; that number slipped to 62% among Republicans who did not turn to Trump. To be sure, skepticism toward the media is common among all Republicans, but these findings show that it was especially widespread among those who were getting their news from Trump directly.

On a number of occasions before Election Day, Trump had <u>falsely claimed</u> that mail-in voting, which became more significant in the 2020 election because of concerns about in-person voting during the pandemic, was unreliable and susceptible to fraud. Again, this messaging seems to have sunk in <u>among those who were listening</u> most closely to him.

In early September, a clear majority of Republicans who were using the Trump campaign as a major source for election news (61%) said fraud related to voting by mail was a major concern, compared with 36% of other Republicans.

By late November, with Trump and his allies

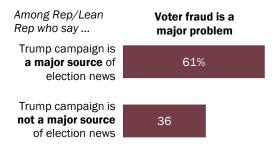
trying multiple paths to overturn the election results,

73% of Republicans who turned to him as a major source of election news said allegations of voter fraud were getting too little attention.

Among those Republicans who did not use the Trump campaign as a major source of news, the percentage who said the fraud charges were getting too little attention fell to just over half, at 55%.

Republicans who turned to Trump for election news were far more likely to see voter fraud as a major problem

% who said in September 2020 that voter fraud is **a major problem** when it comes to voting by mail in U.S. presidential elections

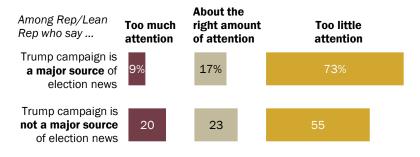


Source: Survey of U.S. adults conducted Aug. 31-Sept. 7, 2020. "How Americans Navigated the News in 2020: A Tumultuous Year in Review"

PEW RESEARCH CENTER

Republicans who relied on Trump for news much more likely to say 'too little attention' had been given to voter fraud allegations

% who said in November 2020 there has been ____ given to allegations of voter fraud in the 2020 presidential election



Note: Respondents who did not give an answer not shown.
Source: Survey of U.S. adults conducted Nov. 18-29, 2020.

"How Americans Navigated the News in 2020: A Tumultuous Year in Review"

3. Misinformation and competing views of reality abounded throughout 2020

Unprecedented national news events, a sharp and sometimes hostile political divide, and polarized news streams created a ripe environment for misinformation and made-up news in 2020. The truth surrounding the two intense, yearlong storylines – the coronavirus pandemic and the presidential election – was often a matter of dispute, whether due to genuine confusion or the intentional distortion of reality.

Pew Research Center's <u>American News Pathways project</u> revealed consistent differences in what parts of the population – including political partisans and consumers of particular news outlets – heard and believed about the developments involving COVID-19 and the election. For example, news consumers who consistently turned only to outlets with right-leaning audiences were more likely to <u>hear about and believe in certain false or unproven claims</u>. In some cases, the study also showed that made-up news and misinformation have become labels applied to pieces of news and information that do not fit into people's preferred worldview or narrative – regardless of whether the information was actually made up.

Of course, differences in political party or news diet are not *always* linked with differences in perceptions of misinformation, nor are they the only factors that have an impact. As explained in <u>Chapter 2</u>, using Donald Trump himself as a news source connects closely to beliefs about certain false claims and exposure to misinformation. So, too, does the reliance on social media as the primary pathway to one's news, as discussed in <u>Chapter 4</u>.

The Pathways project, then, revealed the degree to which the spread of misinformation is pervasive, but not uniform. Americans' exposure to – and belief in – misinformation differs by both the specific news outlets and more general pathways they rely on most. Certain types of misinformation emerge more or less strongly within each of these. For example, Americans who rely most on social media for their news (and who also pay less attention to news generally and are less knowledgeable about it) get exposed to different misinformation threads than those who turn only to sources with right-leaning audiences, or to Trump. Both of these latter groups are also more ideologically united and pay very close attention to news.

Takeaway #1: Most Americans said they saw made-up news and expressed concern about it

Even a year before the 2020 election, in November 2019, the vast majority of Americans said they were either "very" (48%) or "somewhat" (34%) concerned about the impact made-up news could have on the election. This concern cut across party lines, with almost identical shares of Democrats (including independents who lean toward the Democratic Party) and Republicans (including GOP leaners) expressing these views. But on both sides of the aisle, people were far more concerned that made-up news would be targeted at members of their own party rather than the other party.

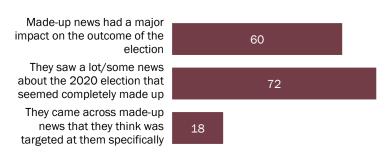
Most Americans think made-up news had a major impact on the 2020 election

% of U.S. adults who said ...

In November 2019



In November 2020



Source: Surveys of U.S. adults conducted Oct. 29-Nov. 11, 2019, and Nov. 18-29, 2020. "How Americans Navigated the News in 2020: A Tumultuous Year in Review"

PEW RESEARCH CENTER

A year later, in the weeks following the election, Americans said these fears were borne out: 60% of U.S. adults overall said they felt made-up news had a major impact on the outcome of the election, and an additional 26% said it had a minor impact. Republicans were more likely than Democrats to say it had a major impact (69% vs. 54%). In addition, nearly three-quarters of U.S. adults overall (72%) said they had come across at least "some" election news that seemed completely made up, though far fewer – 18% – felt the made-up news they saw was aimed directly at them.

During the year, many Americans also felt exposed to made-up news related to the coronavirus pandemic, a phenomenon that grew over time. As of <u>mid-March 2020</u>, 48% of Americans said they had seen at least some news related to COVID-19 that seemed completely made up. By mid-April, that figure had risen to 64%.

Overall, older Americans, those who paid more attention to news and those who showed higher levels of knowledge on a range of core political questions <u>expressed greater concern</u> about the impact of made-up news. Republicans also expressed more concern and said it's <u>harder to identify what is true</u> when it comes to <u>COVID-19 news</u>. Meanwhile, those who relied most on <u>social media</u> for political news tended to express less concern about made-up news.

Takeaway #2: What Americans categorized as made-up news varied widely – and often aligned with partisan views

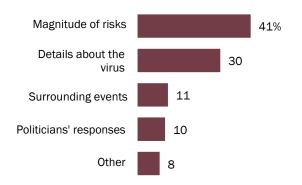
Especially in America's polarized political environment, just because people say that something seemed made up doesn't mean it was. Without a doubt, many Americans who report encountering made-up news actually did, while others likely came across real, fact-based news that did not fit into their perceptions of what is true. Indeed, open-ended survey responses show that people's examples of made-up news they saw run the gamut – often connected with partisan divides about reality.

In March of 2020, after asking whether people had come across made-up news related to COVID-19, the American News Pathways project asked respondents to write in an example of something they came across that was made up. The responses were revealing, and sometimes contradictory: Roughly four-inten (41%) among those who provided an example named something related to the level of risk associated with the outbreak. Within this category, 22% said the "made-up" information falsely elevated the risks (Republicans were more likely to say this than Democrats), and 15% felt the made-up information was falsely downplaying the risks (Democrats were more likely to give these examples).

Respondents' examples of made-up news that exaggerated the severity of the pandemic included such claims as numbers of COVID-19 deaths that seemed higher than possible, and the idea that risks had been overplayed by

Asked to name examples of made-up news about COVID-19, Americans cited contradicting claims

Of respondents who, in March 2020, provided a story/claim about the coronavirus pandemic they thought was made up, % who said it was about ...



SAMPLE RESPONSES OF CLAIMS RESPONDENTS VIEWED AS MADE-UP NEWS

Magnitude of risks

"That it is not a serious threat and is like the flu."

"That we will see millions of deaths"

Details about the virus

"That it is cured with certain supplements, minerals and vitamins"

"That the vaccine will be ready in a few months."

Surrounding events

"National Guard being called to a city in New York"

"A case in Denton, Texas"

Politicians' responses

"That Trump didn't act quickly enough on the issue."

"Almost everything Donald Trump has said about COVID

seems completely made up"

Note: Based on those who said they had ever seen or heard news or information about the coronavirus outbreak that seemed completely made up, and who provided a story or claim that they had seen. The first claims mentioned were coded into categories. Responses have been edited for spelling and length.

Source: Survey of U.S. adults conducted March 10-16, 2020.

"How Americans Navigated the News in 2020: A Tumultuous Year in Review"

investors so they could make "gobs of money." Some of these respondents said it was the media overhyping the risk, including one respondent who objected to a front-page newspaper photo designed to equate the coronavirus with the 1918 Spanish flu.

On the flip side, respondents' examples of made-up news that underplayed COVID-19's significance included references to statements made by Trump or his administration, including the then-president predicting an <u>early end to the crisis</u> and suggesting that the number of cases in the U.S. would remain low.

Three-in-ten respondents pointed to details about the virus itself. This included some truly made-up claims, such as that it could be "cured with certain supplements, minerals and vitamins," and others that were perceived by respondents as made up but were not. For example, some respondents listed "wearing a mask for the general public" as an example of a misleading claim. Finally, 10% identified purely political statements as examples of misinformation, such as "That Trump didn't act quickly enough," or, by contrast, that "Almost everything Donald Trump has said" about the coronavirus has constituted made-up news.

Takeaway #3: While political divides were a big part of the equation, news diet *within* party has been a consistent factor in what Americans believe, whether true or untrue

In addition to wholly made-up claims, another finding to emerge from the Pathways project was the degree to which news diet also plays into the storylines – both true and untrue – that people get exposed to, how that feeds into perceptions about those events and, ultimately, different views of reality.

This phenomenon appears more strongly among Republicans than among Democrats, in large part due to the smaller mix of outlets Republicans tend to rely on – and within that, the outsize role of Fox News. (This is in addition to differences in perceptions and beliefs between Republicans who relied on Trump for news and those who didn't, written about in Chapter 2.)

Trump's first impeachment

Consider one of the first news topics covered by the project: the 2019 impeachment of Donald Trump, which involved Trump's behavior and motives in <u>withholding military aid to Ukraine</u>, as well as <u>actions there</u> by Democratic presidential candidate Joe Biden (whom Trump had asked Ukraine's government to investigate).

A Pathways survey conducted in November 2019 found that <u>Americans' sense of the impeachment story</u> connected closely with where they got their news. For instance, about half (52%) of Republicans who, <u>among 30 outlets asked</u> about in that survey, got political news only from outlets with right-leaning audiences had heard a lot about Biden's efforts to remove a prosecutor in Ukraine in 2016. That is more than double the percentage of Democrats who got news only from outlets with left-leaning audiences (20%) who heard a lot. The gap is similar on Biden's son Hunter Biden's work with a Ukraine-based natural gas company: 64% of these Republicans had heard a lot about this, compared with 33% of these Democrats. (Details of the news outlet groupings and audience profiles <u>can be found here</u>.)

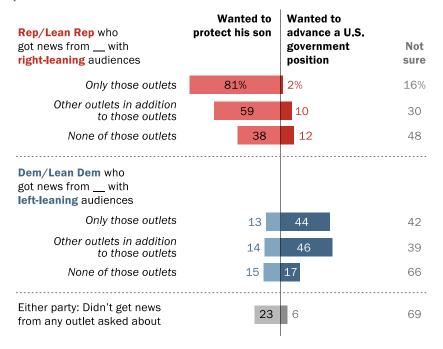
These patterns also play out in views about Joe Biden's motivations. When asked, based on what they had heard in the news, whether they thought Biden called for the prosecutor's removal in order to advance a U.S. government position to reduce corruption in Ukraine or to protect his son from being investigated, 81% of Republicans who got news only from outlets with right-leaning audiences said he wanted to protect his son. Only 2% of these Republicans thought it was part of a U.S. anti-corruption campaign.

Democrats who got news only from outlets with left-leaning audiences were much more inclined to attribute Biden's actions to anti-corruption efforts (44%) than to a desire to protect his son (13%)

- though that 44% is nearly matched by 42% who said they were not sure why Biden called for the prosecutor's removal.

In November 2019, partisans with different media diets viewed Biden's intentions in Ukraine differently

% who said in November 2019 that **Joe Biden** called for the removal of a prosecutor in Ukraine in 2016 because he ...



Note: Grouping of outlet audiences and respondent media diets are based on data from November 2019. See Appendix for details. Respondents who did not give an answer not shown.

Source: Survey of U.S. adults conducted Oct. 29-Nov. 11, 2019.

"How Americans Navigated the News in 2020: A Tumultuous Year in Review"

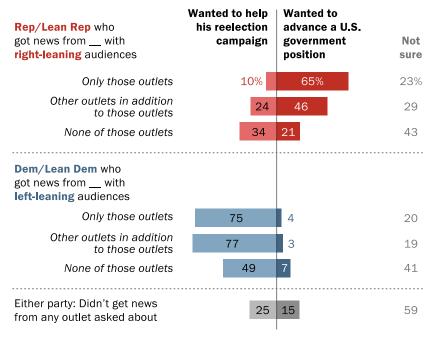
A similar gap is evident when it comes to views about Trump's role in the Ukraine affair.

About two-thirds of
Republicans and Republican
leaners who got their political
news only from media outlets
with right-leaning audiences
(65%) said he did it to advance
a U.S. policy to reduce
corruption in Ukraine. Just
10% of these Republicans said
Trump withheld the aid to
help his reelection campaign
(23% said they weren't sure).

Among Republicans who got political news from a combination of outlet types – some of which have rightleaning audiences and some which have mixed and/or leftleaning audiences – that gap

Republicans with different media diets viewed Trump's actions in Ukraine differently in late 2019

% who said in November 2019 that **Donald Trump** temporarily withheld U.S. aid to Ukraine because he ...



Note: Grouping of outlet audiences and respondent media diets are based on data from November 2019. See Appendix for details. Respondents who did not give an answer not shown.

Source: Survey of U.S. adults conducted Oct. 29-Nov. 11, 2019.

"How Americans Navigated the News in 2020: A Tumultuous Year in Review"

PEW RESEARCH CENTER

narrows significantly. About half (46%) cited the advancement of U.S. policy, and 24% cited political gain. What's more, Republicans who did not get news from any sources with right-leaning audiences (but did get news from outlets with mixed and/or left-leaning audiences) were more likely to say it was for political gain than to advance U.S. policy (34% vs. 21%), while 43% of Republicans in this group were not sure why he did it.

Among Democrats and Democratic leaners, those who got political news only on outlets with left-leaning audiences and those who got news from outlets with left-leaning audiences plus others that have mixed and/or right-leaning audiences responded similarly. Roughly three-quarters of Democrats in each of these groups (75% and 77%, respectively) said Trump withheld aid to help his reelection effort, while very small minorities of these Democrats (4% and 3%, respectively) cited reducing corruption as the president's intent.

The coronavirus pandemic

Several false claims related to the pandemic emerged over the course of the study. Not only did

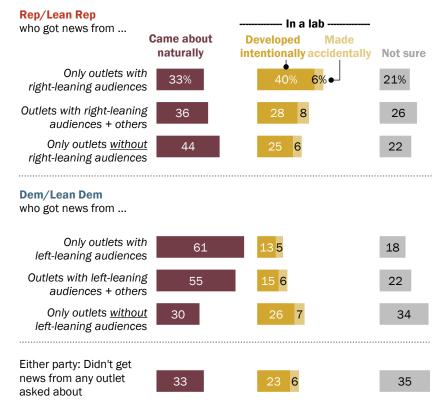
Republicans who turned to Trump for news about the pandemic express higher levels of belief in some of these claims (discussed in <u>Chapter 2</u>), but those who only relied on outlets with right-leaning audiences also stood out in this way (from that same initial group of 30).

One early claim, made without evidence, was that COVID-19 was created intentionally in a lab. (Scientists have determined that the virus almost certainly came about naturally, but some authorities, while saying it's unlikely, have not ruled out the possibility that a lab played a role in its release.) When asked in March 2020 what they thought was the most likely way the current strain came about based on what they had seen or heard in the news, 40% of Republicans who only got news from outlets with right-leaning audiences

said COVID-19 was most likely

Beliefs about the origin of the COVID-19 virus, including the false claim that it was intentionally developed in a lab, differ within party by media diet

% of U.S. adults who said in March 2020 it is most likely COVID-19 ...



Note: Grouping of outlet audiences and respondent media diets are based on data from November 2019. See Appendix for details. Respondents who did not give an answer not shown. Additional response not shown; see topline for details. Source: Survey of U.S. adults conducted March 10-16, 2020.

"How Americans Navigated the News in 2020: A Tumultuous Year in Review"

PEW RESEARCH CENTER

created intentionally in a lab, far higher than the 28% of Republicans who got political news from outlets with both right-leaning and mixed audiences and 25% of Republicans who get political news only from outlets without right-leaning audiences.

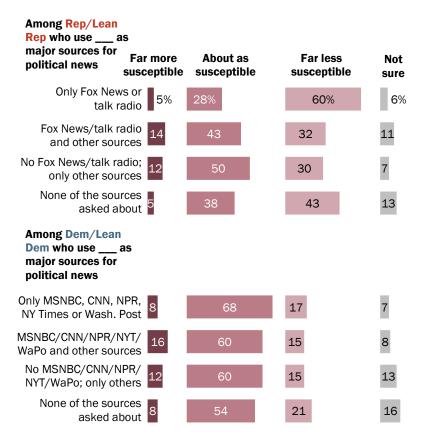
Among Democrats, those who got political news only from outlets with <u>left-leaning audiences</u> stood out less. They were slightly more likely than Democrats whose news diet included outlets with both left-leaning and non-left-leaning audiences to say the virus strain came about naturally (61% and 55%, respectively). Instead, it was Democrats who didn't get news from any outlets with left-leaning audiences who stood apart. They were more likely to say COVID-19 was most likely created intentionally in a lab (26%), less likely than other Democrats to say it came about naturally (30%) and more likely to express uncertainty over the virus' origin (34%).

In another area of false claims, Republicans who turned only to outlets with right-leaning audiences (according to whether they used eight sources in September 2020) also stood apart. As of September 2020, they were more likely than other Republicans to believe a muchtouted (but false) claim that young people are far less susceptible to catching COVID-19 than older adults. (Young people have much lower rates of severe illness and death from COVID-19, but there is no strong evidence that they are less likely to contract the virus.)

Looking at media diet within party, there were only small differences in responses to this question among Democrats who used different major sources for political news. But among Republicans who used only outlets with right-leaning audiences (in this case among eight asked about), a majority (60%) said that minors under 18 are far less susceptible, compared with far fewer among Republicans who used a mixed media diet (32%) or only

Among Republicans, those who relied only on Fox News or talk radio more likely to believe false claims about young people and COVID-19

% of U.S. adults who said in September 2020 that people under 18 are ____ than adults to becoming infected with the coronavirus



Note: The Fox News cable channel and talk radio shows such as Sean Hannity or Rush Limbaugh have audiences that lean Republican and conservative. MSNBC, CNN, NPR, New York Times and Washington Post have audiences that lean Democratic and liberal. Sources whose audiences are more mixed include ABC, CBS or NBC network television news. Grouping of outlet audiences and respondent media diets are based on data from September 2020. See Appendix for details. Respondents who did not give an answer not shown.

Source: Survey of U.S. adults conducted Aug. 31-Sept. 7, 2020.

"How Americans Navigated the News in 2020: A Tumultuous Year in Review"

PEW RESEARCH CENTER

major sources without conservative-leaning audiences (30%).

Election 2020

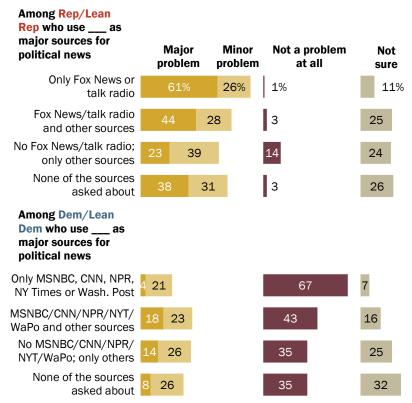
The study also explored the impact of false and unproven claims made prior to Election Day about the potential of voter fraud tied to mail-in ballots (though experts say there is almost no meaningful fraud associated with mail ballots), and then after the fact, whether voter fraud was getting too much or too little attention.

In September, fully 61% of Republicans who only cited Fox News and/or talk radio shows as key news sources said fraud has been a major problem when mail-in ballots are used. That figure drops to 44% for Republicans who cited other outlets alongside Fox News and/or talk radio as major sources, then down to about a quarter (23%) among Republicans who didn't rely on Fox News or talk radio (but selected at least one of the six other sources mentioned in the survey).

Democrats who cited only outlets with left-leaning

Before 2020 election, Republicans who relied on Fox News, talk radio much more likely than rest of GOP to see voter fraud as a major problem with mail-in voting

% who said in September 2020 that voter fraud has been a ____ when it comes to voting by mail in U.S. presidential elections



Note: The Fox News cable channel and talk radio shows such as Sean Hannity or Rush Limbaugh have audiences that lean Republican and conservative. MSNBC, CNN, NPR, New York Times and Washington Post have audiences that lean Democratic and liberal. Sources whose audiences are more mixed include ABC, CBS or NBC network television news. Grouping of outlet audiences and respondent media diets are based on data from September 2020. See Appendix for details. Respondents who did not give an answer not shown.

Source: Survey of U.S. adults conducted Aug. 31-Sept. 7, 2020.

"How Americans Navigated the News in 2020: A Tumultuous Year in Review"

PEW RESEARCH CENTER

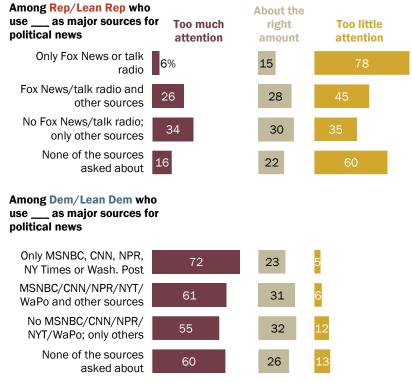
audiences as key sources of political news were by far the most likely to say that voter fraud has not been a problem associated with mail-in ballots: 67% said this, compared with 43% of those who relied on some of these sources but also others. Democrats who didn't rely on any of the

outlets with left-leaning audiences (or, in some cases, any of the eight major news sources mentioned in the survey) expressed greater uncertainty on this issue than other Democrats.

Similarly, after the election, Republicans who turned only to outlets with conservativeleaning audiences were much more likely than those who turned to other outlets to say allegations of voter fraud were getting "too little attention." Just 6% of Republicans who only used Fox News or talk radio as major sources for postelection news said there had been too much attention paid to the fraud allegations, compared with 78% who said there had been too little attention. In the group that used other sources in addition to Fox News and/or talk radio. 26% said there had been too much attention, while 45% said there had been too little. And Republicans who didn't rely on

After 2020 election, views of news attention to voter fraud allegations differed according to media diet

% who said in November 2020 that allegations of voter fraud in the presidential election had received ...



Note: The Fox News cable channel and talk radio shows such as Sean Hannity or Rush Limbaugh have audiences that lean Republican and conservative. MSNBC, CNN, NPR, New York Times and Washington Post have audiences that lean Democratic and liberal. Sources whose audiences are more mixed include ABC, CBS or NBC network television news. Grouping of outlet audiences are based on data from September 2020; respondent media diets in this chart are based on data from November 2020. See Appendix for details. Respondents who did not give an answer not shown.

Source: Survey of U.S. adults conducted Nov. 18-29, 2020.

"How Americans Navigated the News in 2020: A Tumultuous Year in Review"

PEW RESEARCH CENTER

Fox News or talk radio at all and only relied on other sources for their post-election news were pretty evenly divided between the two responses.

4. Americans who mainly got news via social media knew less about politics and current events, heard more about some unproven stories

Beyond the differences in perceptions between partisans – and within parties based on people's news sources – those who turn to social media as the most common way they get their political news stand out in some ways from those who get news from other pathways (news websites and apps; local, cable, and network TV; radio; and print).

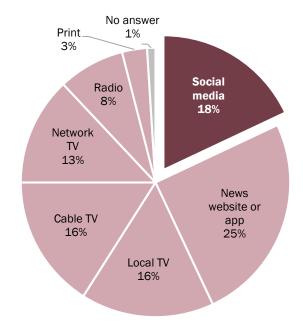
Throughout 2020, the Center's American News Pathways project found that those who primarily got political news on social media tended to follow news — about both the 2020 election and the COVID-19 pandemic — less closely than others. Perhaps related to that fact, this group also was less likely to correctly answer a range of fact-based questions about politics and current events. And in some cases, these social media news consumers were more aware of specific false or unproven stories about the coronavirus and said they had seen more misinformation about the pandemic in general.

The 18% of U.S. adults who said in late 2019 that social media was the most common way

they got political news also differ from other Americans demographically. Most notably, they are the youngest group by a considerable margin – nearly half of the adults who turned mostly to social media are under 30 (48%), compared with 21% of those who turned to news websites or apps, and even fewer of those who said they mostly turned to other platforms like cable television or print. Compared with all other news consumers, U.S. adults who most commonly used social media for news also are less likely to be White (56% are).

About two-in-ten U.S. adults got most of their political news on social media

% of U.S. adults who say the most common way they get political and election news is ...



Source: Survey of U.S. adults conducted Oct. 29-Nov. 11, 2019. "How Americans Navigated the News in 2020: A Tumultuous Year in Review"

Takeaway #1: Social media served as a source of news for many Americans, even as the information there was widely distrusted

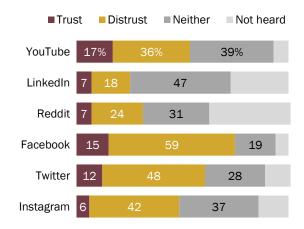
While many Americans <u>get news on social</u> <u>media</u>, the public as a whole largely <u>distrusts</u> <u>these platforms as a source for political news</u>.

In November of 2019, both Democrats and Republicans were more likely to express distrust rather than trust in social media sites like Facebook, Twitter and Instagram as sources of political news. For example, among U.S. adults overall, 59% said they distrusted Facebook as a place for political news, compared with just 15% who said they trusted the social networking site.

The public's general feeling is that the information they see on social media is likely inaccurate – about <u>six-in-ten social media news</u> <u>consumers think so</u>, according to a survey conducted in September 2020.

Few U.S. adults trusted social media as place to get political and election news

% of U.S. adults who ____ each source as a place to get political and election news



Source: Survey of U.S. adults conducted Oct. 29-Nov. 11, 2019. "How Americans Navigated the News in 2020: A Tumultuous Year in Review"

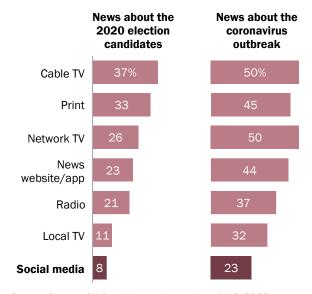
Takeaway #2: Those who turned to social media were less likely to pay attention to multiple types of news

Americans who turn to social media for their news tend to be less engaged with that news than others. They were less likely to say in June 2020, for example, that they had been closely following news about the 2020 election candidates. And those who turned to social media for news also tended to be less aware of a number of specific political storylines early last year, including stories related to Trump's first impeachment.

The same pattern applies to news about the coronavirus pandemic, even as <u>attention to that topic was very high</u> among the general public overall. About a quarter of social media news consumers (23%) said they were following COVID-19 news very closely in June, lower than the shares among those who got news primarily from any other pathway.

Fewer Americans who turned to social media for election news followed coverage of candidates, COVID-19 closely

Of those who get most of their political news on each platform, % of U.S. adults who said in June 2020 that they were following _____ very closely



Source: Survey of U.S. adults conducted June 4-10, 2020. "How Americans Navigated the News in 2020: A Tumultuous Year in Review"

Takeaway #3: Those who relied on social media for news were less likely than most others to be knowledgeable about current events

U.S. adults whose most common way of getting political and election news is social media lag behind Americans who turn to most other sources of news in their knowledge and understanding of national politics, current events and the COVID-19 pandemic.

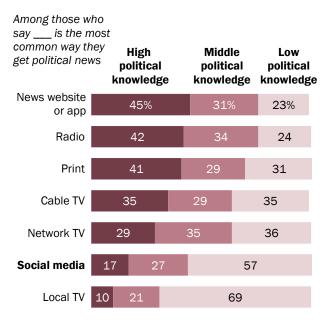
In November 2019, for instance, Americans who turned to social media for news were among the least likely to correctly answer nine fact-based questions about political knowledge; these nine questions gauged respondents' knowledge about topics such as trends in unemployment, tariffs, the federal budget deficit and which party supports specific political positions.

Fewer than a quarter (17%) of U.S. adults who relied most on social media for political and election news have high political knowledge, according to this index of knowledge questions.² Another 27% have middle political knowledge, and a majority (57%) have low political knowledge.

All other groups of news consumers in the study have substantially higher levels of knowledge of national politics, with the exception of

Americans who primarily get political news from social media are among least knowledgeable about politics

% of U.S. adults who have ____, according to an index of nine knowledge questions



Note: Knowledge index created from nine political knowledge questions. Respondents with high political knowledge are those who answered eight or nine questions correctly, middle knowledge are those who answered six or seven questions correctly and low knowledge are those who answered five or fewer questions correctly.

Source: Survey of U.S. adults conducted Oct. 29-Nov. 11, 2019. "How Americans Navigated the News in 2020: A Tumultuous Year in Review"

PEW RESEARCH CENTER

Americans who most commonly got their political news from local TV.

² Respondents with high political knowledge are those who answered eight or nine of the questions correctly, those with middle political knowledge answered six or seven right, and those with low political knowledge answered zero to five correctly. See here for <u>details of the political knowledge index</u>.

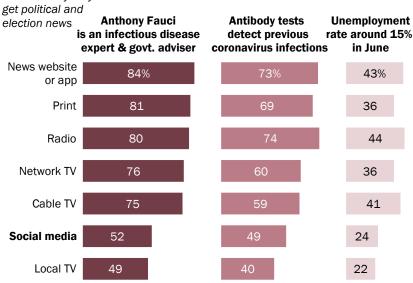
There are similar patterns when it comes to specific questions about the coronavirus pandemic. A June 2020 survey asked U.S. adults what they knew about a few facts relevant to the coronavirus outbreak and its impact on the economy. These questions included one asking respondents to identify Anthony Fauci's role as an infectious disease expert and government health adviser, another about the purpose of coronavirus antibody tests and a third about the unemployment rate during the pandemic.

Americans who relied most on social media for getting political and election news were among the least likely to

Those who relied on social media for news were among the least knowledgeable about key facts during COVID-19 outbreak

% of U.S. adults who correctly answered in June 2020 that ...

Among those who say ____ is the most common way they get political and



Source: Survey of U.S. adults conducted June 4-10, 2020.

"How Americans Navigated the News in 2020: A Tumultuous Year in Review"

PEW RESEARCH CENTER

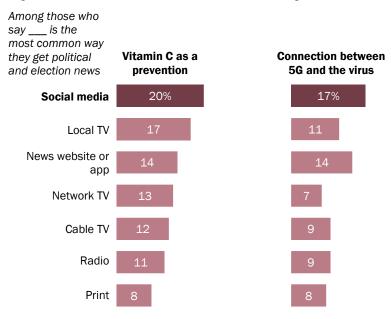
get these questions right (again, along with local TV news consumers). For example, about half of the social media group (52%) correctly identified Fauci as an infectious disease expert and government health adviser, similar to the share among those who relied on local TV (49%). The other news consumer groups all performed much better on this question; three-quarters or more knew Fauci's role.

Takeaway #4: Americans who primarily got their political news from social media were more likely to have heard about some unproven claims and theories

In some cases, false and unproven claims about the coronavirus – such as the idea that there could be a connection between the virus and 5G technology, and the notion that vitamin C could prevent infection – were more likely to reach Americans who got their political news primarily from social media. U.S. adults who said they often turned to social media for coronavirus news specifically also were more likely to say they had heard about the unproven theory that powerful people had intentionally planned the COVID-19 outbreak.

Those who got news primarily through social media heard more about unproven theories that vitamin C, 5G technology are connected to COVID-19

% of U.S. adults who had heard **a lot** about each of the following false or unproven claims about the coronavirus outbreak in April 2020



Source: Survey of U.S. adults conducted April 20-26, 2020.

[&]quot;How Americans Navigated the News in 2020: A Tumultuous Year in Review"

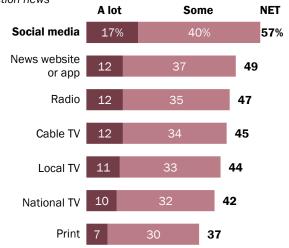
Social media news consumers also were more likely to say that they had seen misinformation about the virus in general – 57% said they had seen at least some, versus 49% or fewer among those who used other platforms as their most common way to get political news.

Though Americans who turn to social media appear to be more aware of unproven claims and exposed to more misinformation, this doesn't translate to more concern about the effects made-up news can have. <u>In a November 2019 survey</u>, this group was actually *less* likely than most others to be concerned about the effects made-up news could have on the 2020 election.

Majority of those who got news mainly from social media said they had seen at least some misinformation about the coronavirus

% of U.S. adults who said in March 2020 that they had seen ____ (of) news and information about the COVID-19 outbreak that seemed completely made up

Among those who say
____ is the most common
way they get political and
election news



Source: Survey of U.S. adults conducted March 10-16, 2020. "How Americans Navigated the News in 2020: A Tumultuous Year in Review"

5. Republicans' views on COVID-19 shifted over course of 2020; Democrats' hardly budged

In March 2020, as the World Health Organization <u>was declaring COVID-19 a global pandemic</u> and <u>its spread was accelerating in the U.S.</u>, Republicans and Democrats were paying similar levels of attention to news coverage of the outbreak.

At that time, 53% of Democrats (including those who lean Democratic) were following news of the pandemic very closely, as were nearly as many Republicans and Republican leaners (48%). But by late November, after the presidential election, a large partisan gap had developed. While about half of Democrats (47%) still reported that they were following coverage of the pandemic very closely, about three-in-ten Republicans (28%) said the same – a gap of 19 percentage points.

This finding fits a pattern seen in a series of surveys administered in 2020 as part of the Center's American News Pathways project. Over time, Republicans' responses shifted on a number of COVID-19-related issues. Generally speaking, they paid less attention to the coverage, became more critical of the media and grew more likely to say the pandemic was being exaggerated. They also appeared to adopt less favorable views of the Centers for Disease Control and Prevention (CDC) and other public health officials.

Conversely, Democrats' responses on those issues – which in most cases differed from the Republicans' – remained largely unchanged over time.

Takeaway #1: Republicans' attention to COVID-19 news dropped over time

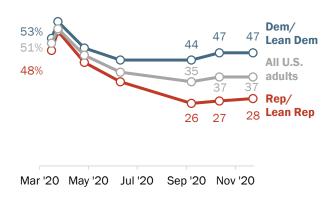
For Republicans, attention to news about the COVID-19 outbreak diminished throughout the year.

The percentage of Republicans paying very close attention to that coverage dropped modestly from mid-March to late April – from 48% to 43%. And by early June, there was another decrease, as the share paying very close attention slid to 35%. When surveyed again in early September, even fewer Republicans (26%) were paying very close attention to news of the outbreak. That's roughly where the number remained, with 27% of Republicans paying very close attention in early October and 28% doing so in late November, even as the country was experiencing a serious spike in new cases.

Democrats' overall level of attention to COVID-19 news remained much steadier, with modest

Partisan divide in attention to news about the pandemic grew over time

% of U.S. adults who were following news about the coronavirus outbreak **very closely**



Source: Survey of U.S. adults conducted Nov. 18-29, 2020. "How Americans Navigated the News in 2020: A Tumultuous Year in Review"

PEW RESEARCH CENTER

dips. From the 53% who were following coronavirus coverage very closely in March, the percentage fell slightly to 49% in April and registered at 44% in June and September. In October and November, about half of Democrats (47%) were following news about the outbreak very closely.

Takeaway #2: Over a period of six months, Republicans' views of media coverage of the pandemic turned notably more critical

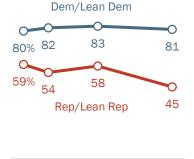
Many surveys have revealed that, in general, Republicans hold more <u>negative views of the media</u> and how journalists do their job than Democrats. That is also the case with assessments of pandemic coverage in 2020, although Republicans' views of that coverage changed substantially more than Democrats' over time.

At the outset of the outbreak in March 2020, 59% of all Republicans (including independents who lean Republican) said the media were covering the outbreak "very well" (25%) or "somewhat well" (34%), numbers that remained similar into June. But by September, fewer than half of Republicans (45%) said the media were doing their jobs very well (10%) or somewhat well (35%) covering the outbreak.

Democrats (including Democratic leaners) offered much more positive – and consistent – assessments of the media's performance. In March, 80% of Democrats said news organizations had done very well (35%) or somewhat well (44%) on the COVID-19 story. In September, the portion of Democrats saying the media had done at least somewhat well was still high, at 81%, although the share who said the media had done *very* well slipped slightly, to 28%.

Republican approval of COVID-19 media coverage declined over time

% of U.S. adults who said the media were covering the coronavirus outbreak **very or somewhat well**



Mar Apr May Jun Jul Aug Sep '20 '20 '20 '20 '20 '20

Source: Survey of U.S. adults conducted Aug. 31-Sept. 7, 2020.

"How Americans Navigated the News in 2020: A Tumultuous Year in Review"

Takeaway #3: In spring 2020, Republicans became more convinced that outbreak was exaggerated

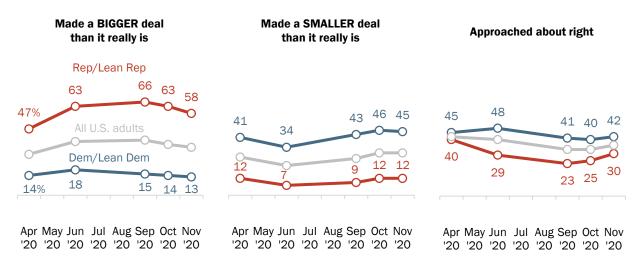
One question asked on several occasions in 2020 was whether the COVID-19 pandemic had been made into "a bigger deal than it really is," had been made into "a smaller deal than it really is" or had been "approached about right."

When that question was first asked in late April, Republicans already were more inclined to say the pandemic had been overblown (47%) than to give any other response. But as the year went on, the percentage of Republicans saying the outbreak had been exaggerated jumped even higher, to 63% in June and 66% in September. In November, with coronavirus cases surging, the share of Republicans who saw the pandemic as overblown dropped, but most (58%) still took this position.

Once again, Democrats' views on this issue were very different and more stable. Throughout the year, the vast majority of Democrats either said that the pandemic had been made into a *smaller* deal than it really was (ranging between 34% and 46%) or that it had been approached about right (between 40% and 48%).

As pandemic played out, most Republicans took the position that it was overblown

% of U.S. adults who said the coronavirus outbreak has been ...



Note: Respondents who did not give an answer not shown. Source: Survey of U.S. adults conducted Nov. 18-29, 2020.

"How Americans Navigated the News in 2020: A Tumultuous Year in Review"

Takeaway #4: Republicans grew more skeptical of public health officials over time

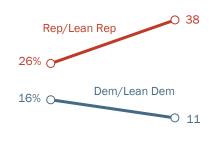
There also is some evidence that Republicans' views of the coronavirus response by public health officials soured over time.

In mid-March 2020, about a quarter of Republicans (26%) said that public health officials at the CDC had "greatly" or "slightly" exaggerated the risks of the coronavirus outbreak. When asked again in late April, that percentage had grown to 38%.

Democrats, for their part, moved a bit in the opposite direction, with 16% saying public health officials had exaggerated the risks in March and that number dropping to 11% in April.

Republicans' sense that CDC exaggerated risks of COVID-19 grew over time

% of U.S. adults who said public health officials (such as those at the CDC) have greatly or slightly **exaggerated the risks** about the coronavirus outbreak



March 10-16

April 20-26

Note: In the March survey, the question asked about "Public health officials at the CDC, Centers for Disease Control and Prevention"; the April survey asked about "Public health officials such as those at the CDC (Centers for Disease Control and Prevention)."

Source: Survey of U.S. adults conducted April 20-26, 2020.

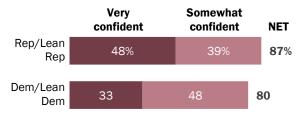
"How Americans Navigated the News in 2020: A Tumultuous Year in Review"

Similarly, back in March, fully 87% of Republicans said they were "very" or "somewhat" confident that public health officials at the CDC were doing a good job responding to the pandemic. That was even higher than the percentage of Democrats who agreed (80%) – with 48% of Republicans *very* confident, compared with 33% of Democrats. Within the GOP, confidence in the CDC was about on par with confidence that Donald Trump was doing a good job responding to the outbreak (82% were at least somewhat confident).

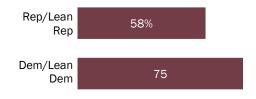
After the November elections, in a somewhat different question, respondents were asked to grade the job done by a number of key players in the pandemic. But by then, Republicans' assessments were far more negative than Democrats': 58% said public health officials such as those at the CDC had done an "excellent" or "good" job, compared with 75% of Democrats.

In March, Republicans were more confident than Democrats in CDC

% of U.S. adults who said in March 2020 that they were ____ that public health officials at the CDC were doing a good job responding to the coronavirus outbreak



% of U.S. adults who said in November 2020 that public health officials, such as those at the CDC, were doing an **excellent/good job** responding to the coronavirus outbreak



Source: Surveys of U.S. adults conducted March 10-16, 2020, and Nov. 18-29, 2020.

"How Americans Navigated the News in 2020: A Tumultuous Year in Review"

Appendix: Measuring news sources used during the 2020 presidential election

At three points during the 2020 election season, the American News Pathways project classified Americans' news diets according to the political leanings of the audiences of the news outlets they used to get political and election news.

For the analysis in Chapter 1, respondents' news diets from three surveys conducted in November 2019, September 2020 and November 2020 were combined to give a general sense of who consistently turned to news outlets with audiences that largely share their politics and who turned to outlets with

Sources for political and election news throughout the 2020 election

% who turned to ____ in **at least two out of three surveys** for political and election news

Among Rep/Lean Rep Only sources with right-leaning audiences 11 24 Sources with mixed and/or left-leaning audiences All other Rep/Lean Rep 19 41 Among Dem/Lean Dem Only sources with left-leaning audiences 13 Sources with right-leaning or mixed audiences 24 All other Dem/Lean Dem 14 27		U.S. adults	Rep/ Lean Rep	Dem/ Lean Dem
Only sources with right-leaning audiences 11 24 Sources with mixed and/or left-leaning audiences 15 34 All other Rep/Lean Rep 19 41 Among Dem/Lean Dem Only sources with left-leaning audiences 13 25 Sources with right-leaning or mixed audiences 24 48		%	%	%
audiences 11 24 Sources with mixed and/or left-leaning audiences 15 34 All other Rep/Lean Rep 19 41 Among Dem/Lean Dem Only sources with left-leaning audiences 13 25 Sources with right-leaning or mixed audiences 24 48	Among Rep/Lean Rep			
left-leaning audiences 15 34 All other Rep/Lean Rep 19 41 Among Dem/Lean Dem Only sources with left-leaning audiences 13 25 Sources with right-leaning or mixed audiences 24 48	, .	O	24	
Among Dem/Lean Dem Only sources with left-leaning audiences 13 - 25 Sources with right-leaning or mixed audiences 24 - 48	,	15	34	
Only sources with left-leaning audiences 13 - 25 Sources with right-leaning or mixed audiences 24 - 48	All other Rep/Lean Rep	19	41	
audiences 13 – 25 Sources with right-leaning or mixed audiences 24 – 48	Among Dem/Lean Dem			
audiences 24 - 48				25
All other Dem/Lean Dem 14 - 27				48
	All other Dem/Lean Dem	14	-	27

Source: Surveys of U.S. adults conducted Oct. 29-Nov. 11, 2019, Aug. 31-Sept. 7, 2020, and Nov. 18-29, 2020.

PEW RESEARCH CENTER

more politically diverse audiences throughout the 2020 presidential election season. (Click on the links for each survey to see the details for how news diets were calculated at each point.)

The first survey asked about 30 separate news sources, while the second and third focused on eight of the top sources in that survey (used by about 10% or more of U.S. adults). Full lists of the outlets for each survey are available below.

All outlets were classified according to the political partisanship and ideology of their audiences in surveys conducted before the election in November 2019 and September 2020. An outlet is considered to have a left-leaning audience if the proportion of all audience members who identify as liberal Democrats is at least two-thirds higher than the proportion who identify as conservative Republicans. Alternatively, an outlet is considered to have a right-leaning audience if the proportion of all audience members who identify as conservative Republicans is at least two-thirds higher than the proportion that identify as liberal Democrats. An outlet is classified as having a

[&]quot;How Americans Navigated the News in 2020: A Tumultuous Year in Review"

mixed audience if neither liberal Democrats nor conservative Republicans make up at least twothirds more of the audience than the other. (More details on how news outlets were classified are available in the appendices linked at the end.)

Based their news diets from these three surveys, Republicans and Democrats (both including independents who lean toward the party) are assigned to one of six groups:

Among Republicans and Republican-leaning independents:

- Republicans who turned only to news sources with right-leaning audiences in at least two out of three surveys
- Republicans who turned to news sources with politically mixed and/or left-leaning audiences in at least two out of three surveys. (These Republicans may also have used outlets with right-leaning audiences in addition to those with mixed or left-leaning audiences.)
- o All other Republicans

Among Democrats and Democratic-leaning independents:

- Democrats who turned only to news sources with left-leaning audiences in at least two out of three surveys
- Democrats who turned to news sources with politically mixed and/or right-leaning audiences in at least two out of three surveys. (These Democrats may also have used outlets with left-leaning audiences in addition to those with mixed or right-leaning audiences.)
- o All other Democrats

Appendices explaining how news diets were classified in each of the three surveys are available here:

- Details about grouping respondents in November 2019 survey
- Details about grouping respondents in the September 2020 survey
- Details about grouping respondents in the November 2020 survey

Acknowledgments

The American News Pathways project was made possible by The Pew Charitable Trusts. Pew Research Center is a subsidiary of The Pew Charitable Trusts, its primary funder. This initiative is a collaborative effort based on the input and analysis of the following individuals. Find related reports online at https://www.pewresearch.org/topics/election-news-pathways/.

Research Team

Amy Mitchell, Director, Journalism Research J. Baxter Oliphant, Senior Researcher Katerina Eva Matsa, Associate Director, Journalism Research Elisa Shearer, Research Associate Mark Jurkowitz, Senior Writer Michael Lipka, Editorial Manager, Religion Research Mason Walker, Research Analyst Michael Barthel, Senior Researcher Jeffrey Gottfried, Senior Researcher Galen Stocking, Computational Social Scientist Maya Khuzam, Research Assistant Kirsten Worden, Research Assistant Andrew Mercer, Senior Research Methodologist Dorene Asare Marfo, Survey Research Methodologist Scott Keeter, Senior Survey Advisor Claudia Deane, Vice President, Research Nick Bertoni, Panel Manager

Editorial and Graphic Design

David Kent, Senior Copy Editor
Margaret Porteus, Information Graphics Designer
Alissa Scheller, Information Graphics Designer
Peter Bell, Design Director
Andrea Caumont, Digital Engagement Manager
John Gramlich, Senior Writer/Editor
Bruce Drake, Senior Editor

Courtney Kennedy, Director, Survey Research

Communications and Web Publishing

Rachel Weisel, Senior Communications Manager
Hannah Klein, Communications Manager
Calvin Jordan, Communications Associate
Andrew Grant, Communications Associate
Sara Atske, Associate Digital Producer
Shannon Greenwood, Digital Producer
Stacy Rosenberg, Associate Director, Digital
Seth Rubenstein, Lead Web Developer
Benjamin Wormald, Web Developer
Carrie Elizabeth Blazina, Associate Digital Producer
Kelly Browning, User Experience Manager
Michael Piccorossi, Director, Digital Strategy

Methodology

The data used in this report was collected from nine surveys conducted between November 2019 and November 2020 on Pew Research Center's American Trends Panel (ATP). The surveys were all a part of the Center's American News Pathways project, in which the same 12,043 panelists were surveyed repeatedly between November 2019 and November 2020 on topics related to their news consumption habits.

About the American Trends Panel

The American Trends Panel (ATP), created by Pew
Research Center, is a
nationally representative
panel of randomly selected
U.S. adults. Panelists
participate via selfadministered web surveys.
Panelists who do not have
internet access at home are
provided with a tablet and
wireless internet connection.
Interviews are conducted in
both English and Spanish. The
panel is being managed by Ipsos.

American Trends Panel surveys included in the report							
ATP survey wave	Field dates	Total sample size	Link to full methodology				
57	Oct. 29-Nov. 11, 2019	12,043	Wave 57 methodology				
62	Feb. 18-March 2, 2020	10,300	Wave 62 methodology				
63.5	March 10-16, 2020	8,914	Wave 63.5 methodology				
64	March 19-24, 2020	11,537	Wave 64 methodology				
66	April 20-26, 2020	10,139	Wave 66 methodology				
68	June 4-10, 2020	9.654	Wave 68 methodology				
73	Aug. 31-Sept. 7, 2020	9,220	Wave 73 methodology				
76	Oct. 6-12, 2020	10,059	Wave 76 methodology				
79	Nov. 18-29, 2020	12,648	Wave 79 methodology				
PEW RESEARC	CH CENTER						

Details about data collection, sample design and specific response rates for each wave can be found in the individual methodologies for each wave.

Panel recruitment

The ATP was created in 2014, with the first cohort of panelists invited to join the panel at the end of a large, national, landline and cellphone random-digit-dial survey that was conducted in both English and Spanish. Two additional recruitments were conducted using the same method in 2015 and 2017, respectively. Across these three surveys, a total of 19,718 adults were invited to join the ATP, of whom 9,942 (50%) agreed to participate.

In August 2018, the ATP switched from telephone to address-based recruitment. Invitations were sent to a random, address-based sample of households selected from the U.S. Postal Service's

Delivery Sequence File. Two additional recruitments were conducted using the same method in 2019 and 2020, respectively. Across these three address-based recruitments, a total of 17,161 adults were invited to join the ATP, of whom 15,134 (88%) agreed to join the panel and completed an initial profile survey. In each household, the adult with the next birthday was asked to go online to complete a survey, at the end of which they were invited to join the panel. Of the 25,076 individuals who have ever joined the ATP, 13,568 remained active panelists and continued to receive survey invitations at the time this survey was conducted.

The U.S. Postal Service's Delivery Sequence File has been estimated to cover as much as 98% of the population, although some studies suggest that the coverage could be in the low 90% range.³ The American Trends Panel never uses breakout routers or chains that direct respondents to additional surveys.

Weighting

For <u>the analysis</u> of Republicans and Republican-leaning independents who relied most on Donald Trump and the White House coronavirus task force for news about COVID-19, custom weights were created for the subset of panelists who participated in each wave. New weights were created for the five pairs of surveys that were analyzed using that question. To ensure consistency across waves for panelists' demographics, analysis of panelists who responded to both Wave 66 and Wave 68 was additionally restricted to those who remained active panelists as of Wave 72.

For <u>the analysis of media diets</u> across the November 2019, September 2020 and November 2020 surveys, a custom weight was created for the subset of panelists who participated in all three waves. These weights used the population benchmarks listed in the accompanying table. For details about how individual waves were weighted, refer to the full methodologies linked above.

These weights are trimmed (typically at about the 1st and 99th percentiles) to reduce the loss in precision stemming from variance in the weights. Sampling errors and tests of statistical significance take into account the effect of weighting.

Specific weighting design and parameters for the individual panel waves can be found in each wave's methodology.

³ AAPOR Task Force on Address-based Sampling. 2016. "AAPOR Report: Address-based Sampling."

The following table shows the unweighted sample sizes and the error attributable to sampling that would be expected at the 95% level of confidence for different groups in the survey:

Sample sizes and sampling errors for other subgroups are available upon request.

Group	Range of unweighted sample sizes	Range of margins of error
Total	8,914 - 12,648	± 1.4% - 1.7%
Republican/lean Rep	3,691 - 5,144	±2.2 - 2.7
Democrat/lean Dem	4,984 - 7,201	±1.9 - 2.3
Rep/lean Rep who relied most on Trump/the White House coronavirus task force for news about COVID-19	1,240 - 1,410	±4.1 - 4.7
Rep/lean Rep who did not rely most on Trump/the White House coronavirus task force for news about COVID-19	2,451 - 3,873	±2.7 - 3.3
Rep/lean Rep who said the Trump campaign was a major source for election news	986 - 1,062	±5.1 - 5.3
Rep/lean Rep who did not say the Trump campaign was a major source for election news	2,756 - 4,118	±2.6 - 3.2
U.S. adults who said social media was the most common way they got political and election news	1,060 - 1,604	±3.9 - 4.7
Rep/Lean Rep who turned to in at least two of three surveys		
Only sources with right-leaning audiences	1,090	±5.0
Sources with mixed and/or left-leaning audiences	1,288	±4.6
All other Rep/Lean Rep	1,440	±4.3
Dem/Lean Dem who turned to in at least two of three surveys		
Only sources with left-leaning audiences	1,716	±4.0
Sources with mixed and/or right-leaning audiences	2,575	±3.3
All other Dem/Lean Dem	930	±5.4